

UPC-MARATHON

FurnaceDoctor-PRO Ethernet User Manual



CONNECT WITH US



MASTERING
STRENGTH.
WORLDWIDE.



MANUAL #: 108

Revision #	Revision Date	Revision Description

THIS MANUAL IS SUPPLIED ELECTRONICALLY.

COPYRIGHT^(C)

No part of this publication may be reproduced, transmitted, transcribed, stored in a retrieval system, or translated into any language or computer language, in any form or by any means, electronic, mechanical, magnetic, optical, chemical, manual, or otherwise, without prior written permission of United Process Controls Inc. (UPC-Marathon).

The information contained in this document is STRICTLY CONFIDENTIAL and PROPRIETARY to UPC-Marathon, and shall not be: i) reproduced or disclosed in part or in whole, ii) used for any design or manufacturing of heat treating and/or control equipment, or any other purpose except for that which it is supplied under the terms of the Contract, unless the express written authorization is obtained from UPC-Marathon.

Drawings and photographs included in the documentation are the property of UPC-Marathon, and it is strictly forbidden to reproduce them, transmit them to a third party, or use them for manufacturing and/or design of equipment. Sub-licensing of any technical information contained in this Documentation is strictly forbidden under the terms of the Contract.

UPC-Marathon reserves the right to modify this document without prior notice.

DISCLAIMER:

The **FurnaceDoctor-Pro Ethernet** is to be used by the industrial operator under his/her direction. UPC-Marathon is not responsible or liable for any product, process, damage or injury incurred while using the **FurnaceDoctor-Pro Ethernet**. UPC-Marathon makes no representations or warranties with respect to the contents hereof and specifically disclaims any implied warranties or merchantability or fitness for any purpose.

TECHNICAL ASSISTANCE

For all questions or concerns regarding the operation of the **FurnaceDoctor-Pro Ethernet**, please consult the last page of this manual for contact information.



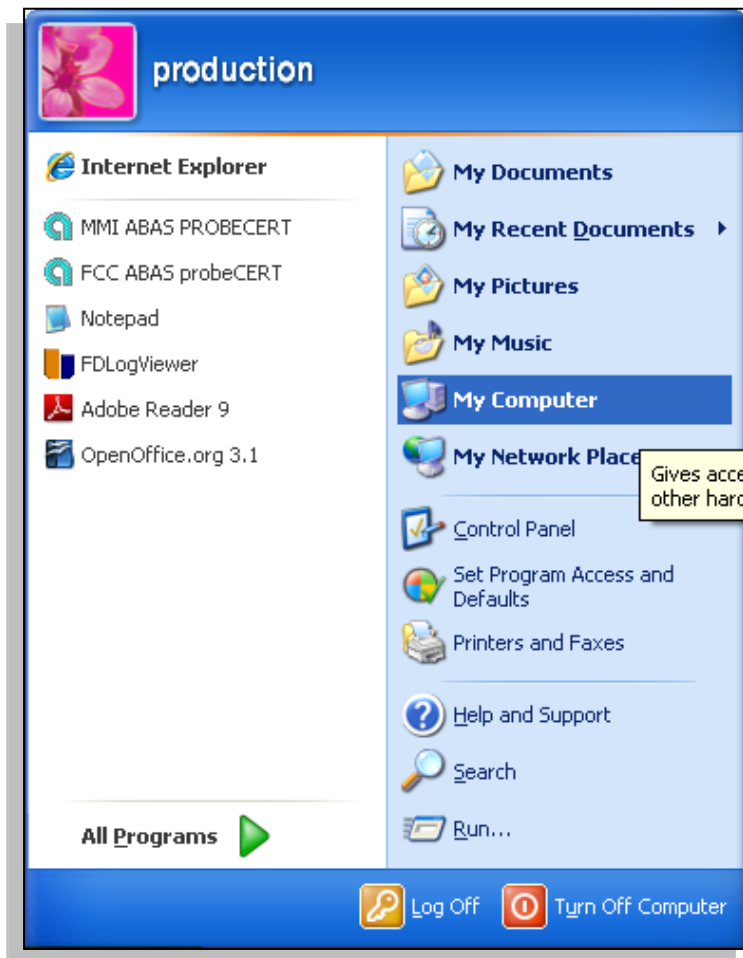
Table of Contents

1	SETUP	4
2	CUSTOMER SUPPORT	11

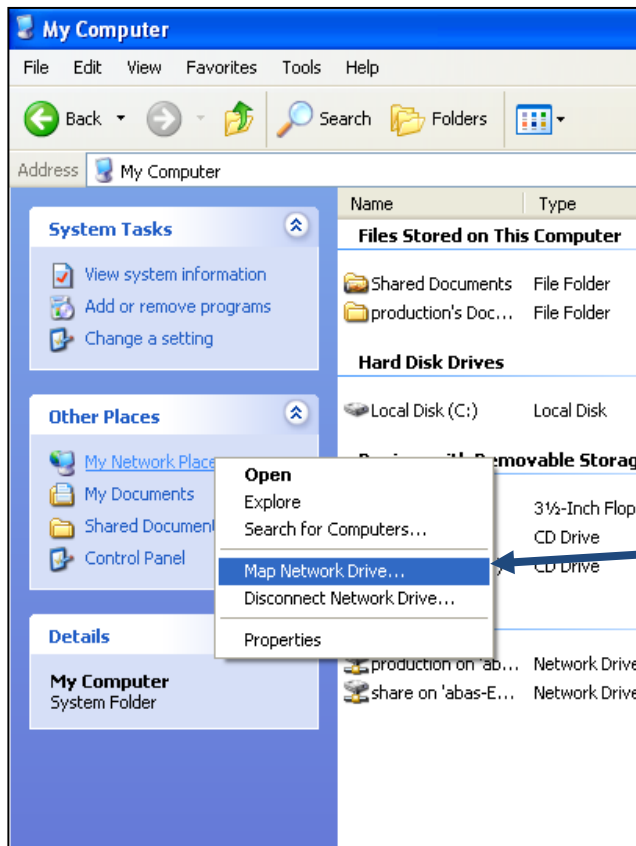


1 SETUP

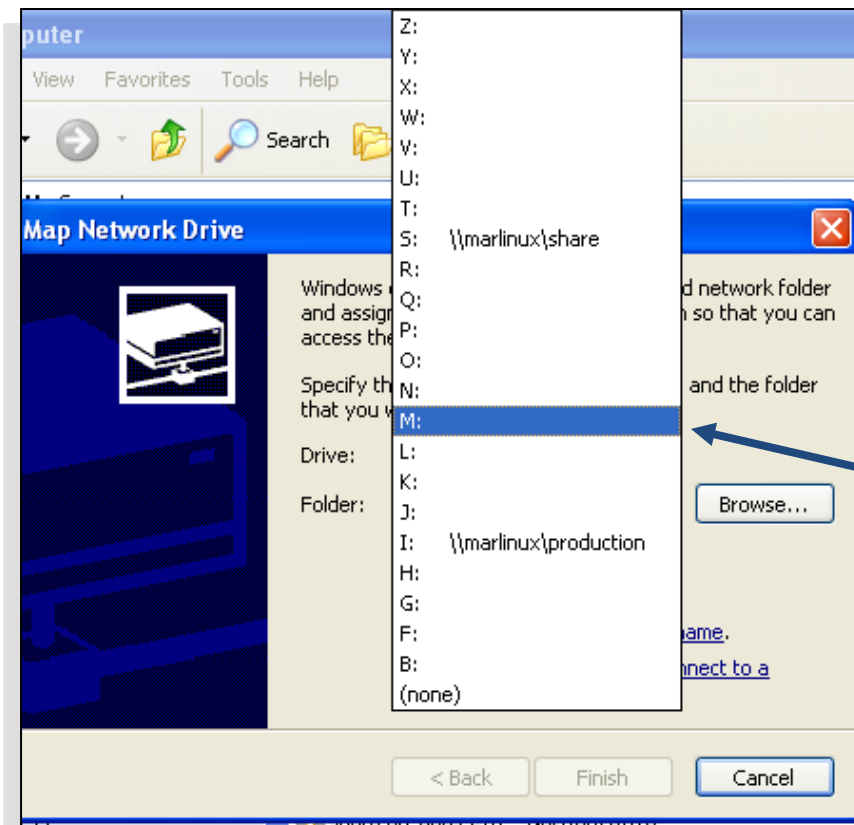
To use your computer to browse to the Log files on your Furnace Dr PRO you will need to setup your network.



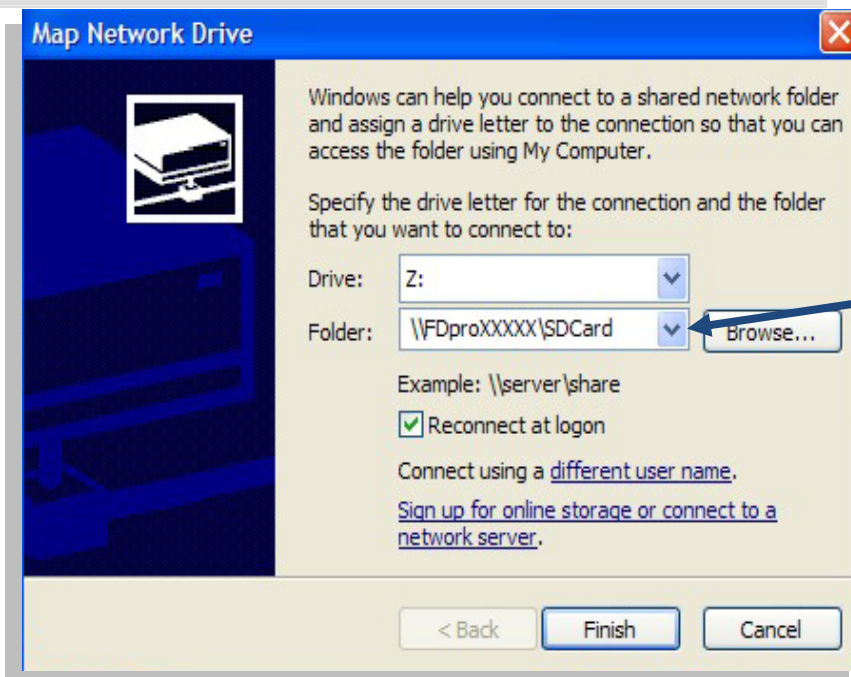
1. Start by navigating to My Computer from Windows Explorer.
(Push 'Start' button or push 'Windows key' + E at the same time.)



2. Right click
on My
Network then
go down and
click on Map
Network Drive




3. Select the Drive Letter you wish to use. The drive must be unused to begin with.



4. Type the folder address exactly as shown:
\\FdproXXXXXX
\\SDCard

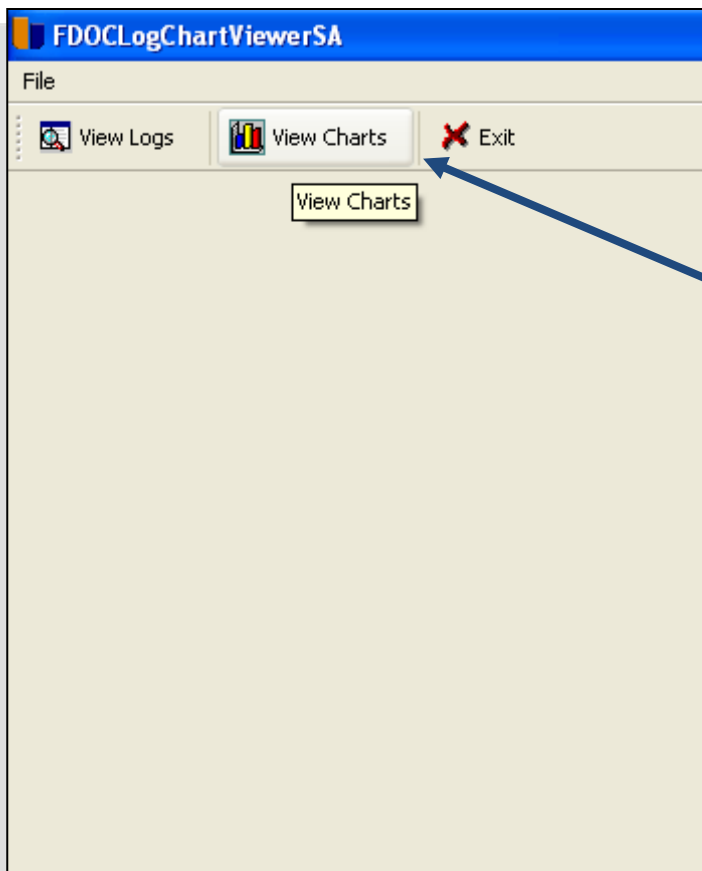
Note:
XXXXXX – last
6 digits of
FDPRO serial

Click Finish.

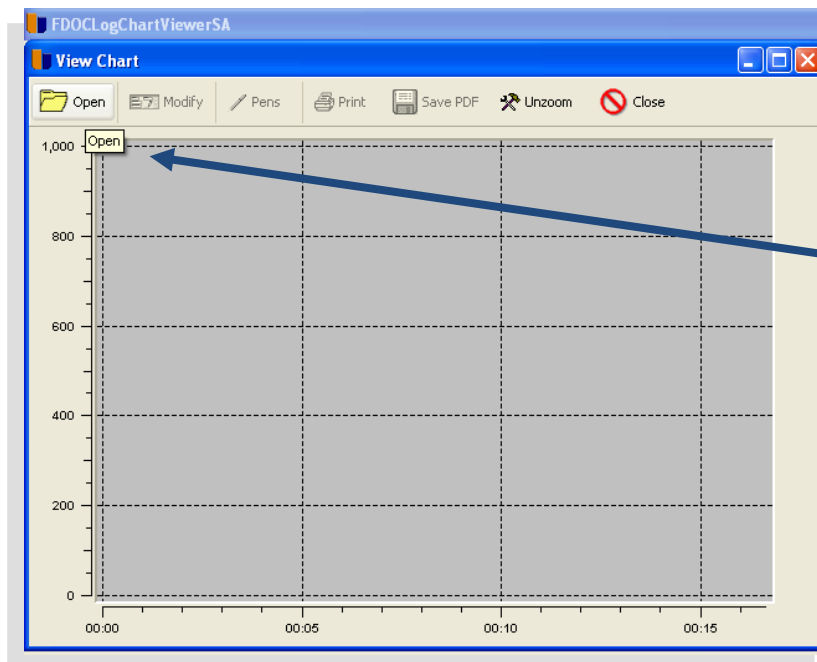


5. Click on the FDLOGVIEWER icon on your desktop.

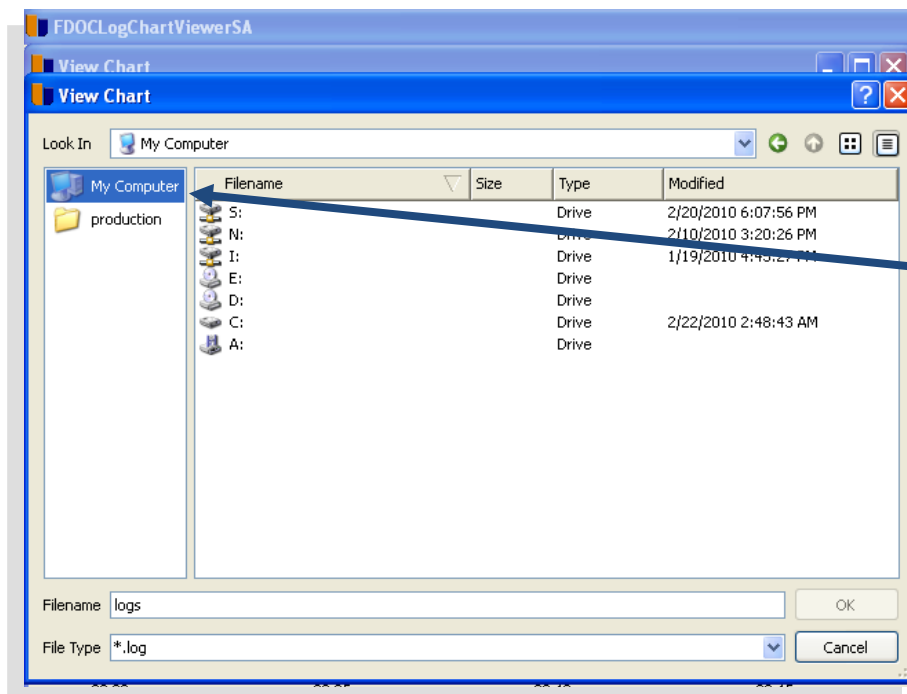
This application is on the CD that comes with your FDPRO.



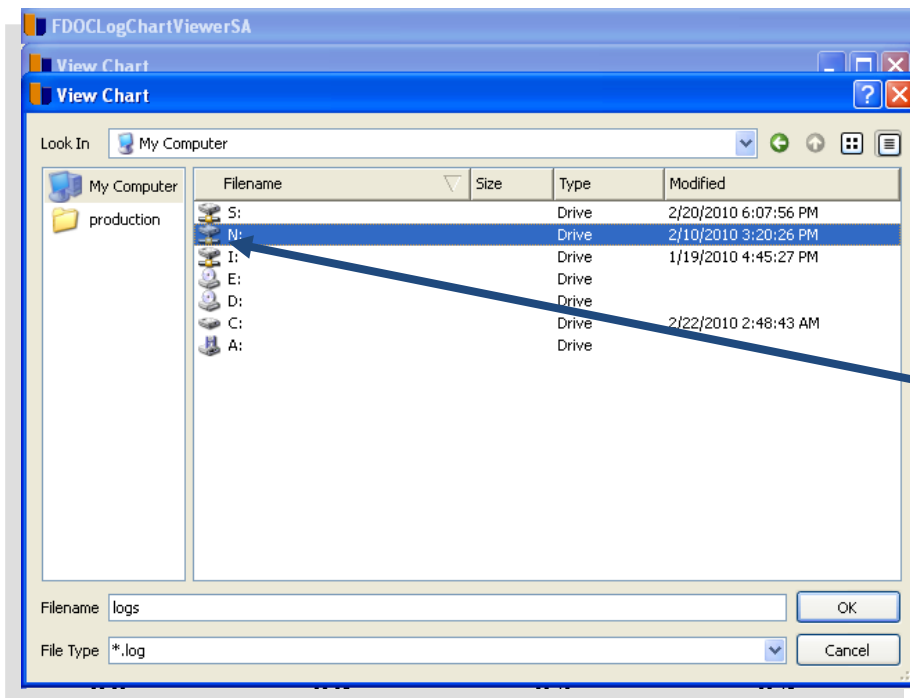
6. Click on View Chart or View Logs, depending on your preference.



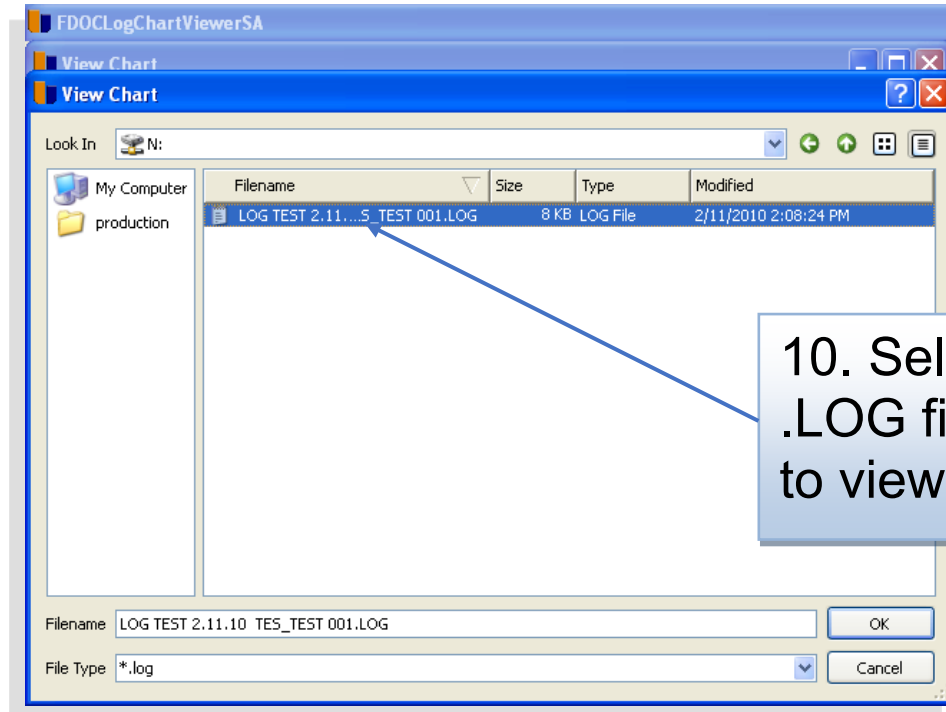
7. Click the
OPEN folder



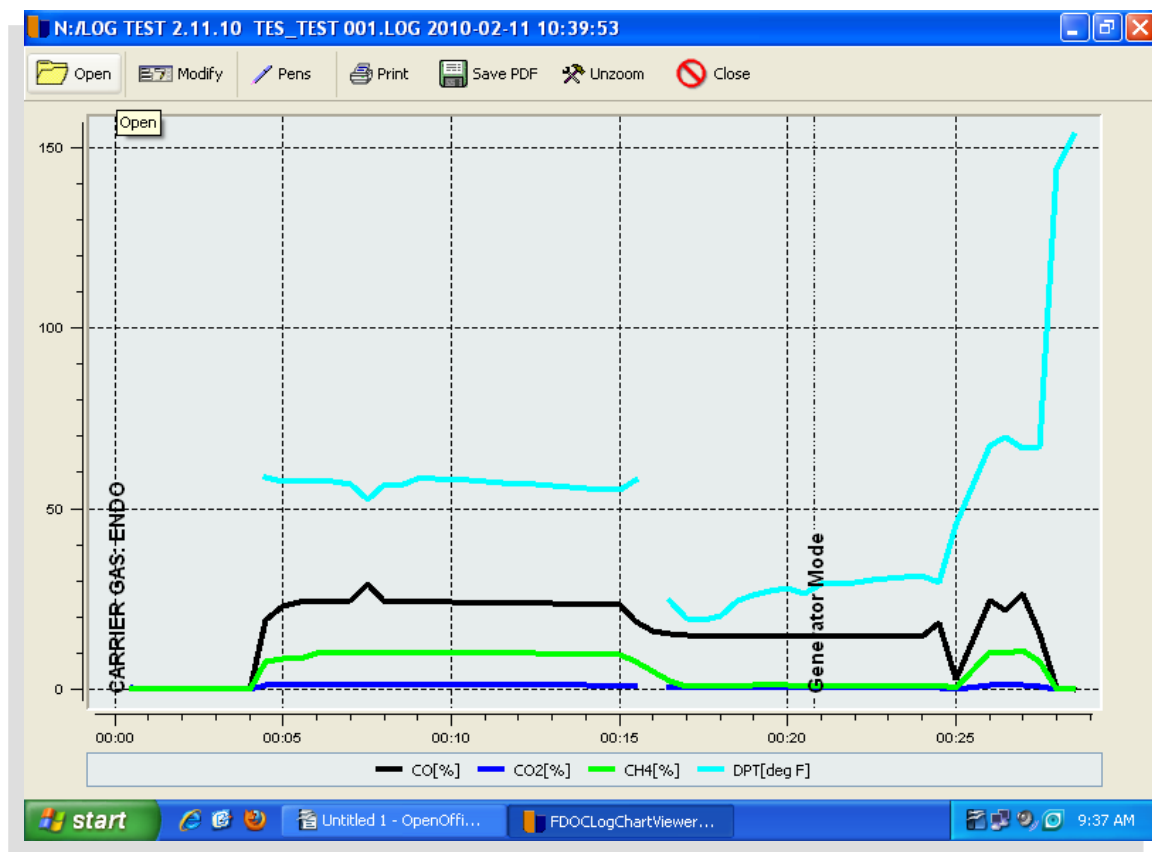
8. Click on
My
Computer



9. Click on the drive Letter you selected in step #3.



10. Select the .LOG file you wish to view.





2 CUSTOMER SUPPORT

Americas	Asia	Europe
<u>support.na@upc-marathon.com</u>	<u>service@mmichina.cn</u>	<u>support.eu@upc-marathon.com</u>
USA: +1 414 462 8200	Shanghai: +86 21 3463 0376	France: +33 3 81 48 37 37
Canada: +1 514 335-7191	Beijing: +86 10 8217 6427	Germany: +49 7161 94888-0
		Poland: +48 32 296 66 00

Reach us at www.upc-marathon.com

UPC-Marathon brings together leading brands to the heat-treating industry including Atmosphere Engineering, Furnace Control, Marathon Monitors, Process-Electronic, and Waukee Engineering. We provide prime control solutions through our worldwide sales and services network with easy-to-access local support.

